



# TRANSFORM YOUR SPACE

Build your Novus unit piece by piece to create your ideal configuration. Use the Novus Sketch Grid (page xx) to lay out all the pieces and submit for a quote, or choose your starter, add—on, and end stacks then finish it off with accessories including corners, bridges, shelves, display boxes, cabinets, and more.

While Novus configurations are virtually unlimited, you can also make it easy by choosing from pre-priced Novus typical configurations (pages xx-xx).

Need more flexibility? Build a Novus Mobile unit up to 3 blocks high and 4 blocks wide on casters.

Novus ships flat pack, with the exception of corners and bridges, which are fully welded units. Accessories also ship pre-assembled and ready to set in place in your unit.

Single Width Blocks:

Exterior: 17"w x 17d" x 17"h Interior: 15"w x 15"d x 15"h

Double Width Blocks:

Exterior:  $32''w \times 17''d \times 17''h$ Interior:  $31''w \times 15''d \times 15''h$ 


Choose from 12 standard powder coats, 12 standard laminates, and 36 standard fabrics for your Novus frame and accessories. See pages xx-xx for finish swatches.



#### **NOVUS STARTER STACKS**

The Stack at the far left end of your Novus unit is the Starter Stack. Starter Stacks consist of 2 vertical columns (from 1–5 blocks high) and the appropriate number of horizontal cross bars. The starter (far left) vertical column differs from other vertical columns in that it does not have any slots on the exterior edge, giving the end of your Novus configuration a clean, finished look.

Choose your Starter Stack based on how many blocks are in the stack directly to its right. If the Stack to the right is equal to or lower than the Starter Stack, choose a 5-, 4-, 3-, 2-high Starter Stack. If the Stack to the right is taller than the Starter Stack, your Starter Stack will reference the height of the Starter Stack and the height of the Add–On Stack to the right (example: if your Starter Stack is 4-high and the Add–On Stack to the right of the Starter is 5-High. select the 4-5 High Starter Stack).








## **NOVUS ADD-ON STACKS**

Add-on Stacks are the stack(s) between your Starter Stack (far left end of the unit) and your End Stack (far right end of the unit). Add-On Stacks include 1 vertical upright and the appropriate number of horizontal cross bars to connect to it to the Stack to its left.

Choose your Add–On Stack(s) based on how many blocks are in the stack directly to its right. If the Stack to the right is equal to or lower than the Add–On Stack, choose a 5-, 4-, 3-, 2-, or 1-high Add–On Stack. If the Stack to the right is taller than the Add–On Stack, your Add–On Stack will reference the height of the Add–On Stack and the height of the Stack to the right (example: if your Add–On Stack is 3-high and the Stack to the right of the Add–On Stack is 5-High, select the 3-5 High Add–On Stack).

Add-On Stacks are available in single or double width.



2 HIGH ADD-ON STACKS Single: 16"w x 17"d x 34 3/4"h Double: 31"w x 17"d x 34 3/4"h



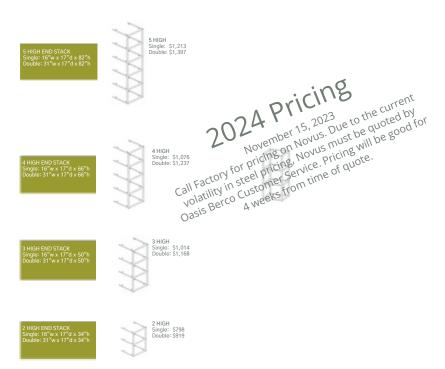




#### **NOVUS END STACKS**

The End Stack is the Stack at the far right end of your Novus unit. End Stacks include 1 vertical upright and the appropriate number of horizontal cross bars to connect to it to the Stack to its left. The vertical upright has no slots on the outside edge so that the end of your Novus unit has a clean, finished look.

End Stacks are available in single or double width.



1 HIGH END STACK Single: 16"w x 17"d x 17"h





## **NOVUS ACCESSORIES**

Customize your Novus unit by choosing from our wide variety of accessories. Make an L-shaped Novus by adding a Corner Stack, or create space for a television/computer monitor or even a counter top for collaboration by adding a bridge.







5 High Corner Stack + Quad Bridge

5 High Corner Stack + Triple Bridge

Triple Bridge

SHIGH CORNER STACK

17"w X 17"d x 82"h

11"w X 17"d x 82"h

12"w X 17"d x 82"h

12"w X 17"d x 82"h

13"w X 17"d x 82"h

14 HIGH CORNER STACK

17"w X 17"d x 86"l

15"w X 17"d x 82"h

15"w X 17"d x 17"h

16"w X 17"d x 17"h

17"w X 17"d x 17"h

18"w X 17"d x 17"h

19"w X 17"d x 17"h

10"w X 17"d x 10"w X 17"h

10"w X 1



## **NOVUS ACCESSORIES**

Cabinets, Display Boxes, Shelves and other inserts allow you to create a zone that is uniquely yours. Choose from 12 standard laminates and 36 standard fabrics.

DOUBLE STORAGE CABINET w/TOUCH

DOUBLE STORAGE CABINET W/TOUC RELEASE DOORS & 2 ADJ. SHELVES. 2 High: 31"w X 17"d x 31"h 3 High: 31"w x 17"d x 48"h 2 High: \$1,017

3 High: \$1,526 (includes 2 wardrobe hooks)

TALL STORAGE CABINET w/TOUCH RELEASE

TALL STORAGE CABINET V DOOR & 2 ADJ. SHELVES 2 High: 15"w X 17"d x 31"h 3 High: 15"w x 17"d x 48"h 2 High: \$791

3 High: \$1,185 (includes 1 wardrobe hook)

LOW STORAGE CABINETS



SINGLE LOW STORAGE CABINET

DOUBLE DISPLACE ACTION OF THE PRICE OF QUICE.

A SPECIAL SECTION OF THE PRICE OF QUICE.

DOUBLE DISPLACE ACTION OF THE PRICE OF QUICE.

SINGLE LOW STORAGE CA.

W/SUCH CLASS FOR THE CLASS FOR T

DISPLAY BOXES



SINGLE SHELF 15"w x 15"d x 15"h

DOLIBLE SHELF 31"w x 15"d x 15"h FABRIC PANEL





SINGLE PLANTER BOX (liner not included) 15"w x 15"d x 15"h



DOUBLE PLANTER BOX (liner not included) 15"w x 15"d x 15"h



### **NOVUS MOBILE**

Add casters to create a Novus unit up to 3 blocks high and 4 blocks wide, using shelves, planter boxes, cabinets, display boxes, and fabric panels to complete the look.

Novus Mobile only available using Single Stacks (no Double Stacks)

LOCKING CASTERS

CASTERS FOR 2 STACK UNITS: S168 (5 2501) SA Pricing
CASTERS FOR 3 STACK UNITS: S16 (6 2501) SA Pricing On Novus. Due to the current of the cu



NOVUS A-ZONE

Novus A-Zone brings style and functionality together first applying an Novus must be good for pricing. Novus must be good for pricing novus must be good for pricing. Novus must be good for pricing novus must be good for pricing novus must be good for pricing. Novus must be good for pricing novus







As WorkstationAs Collaboration Bench

Seating Guide



SEATED HEIGHT Work surface can be set to 28"h, 29"h, or 30"h Unit Height: 78"h



STANDING HEIGHT Work surface fixed at 43"h Unit Height: 78"h

Available Sizes (seated or standing): 94"w X 47"d

4 4 118"w X 47"d 4 4 142"w X 47"d 6 6

4 4 94"w X 59"d 118"w X 59"d 6 6 142"w X 59"d

#### -ZONE ACCESSORIES

Wire Mesh Privacy Panels (1/2 and full length, one or both sides of unit)

White Board (1/2 and full length, one or both sides of unit)

Power & USB Charging

Worktop Mesh Cable Trays (94", 118", and 142" lengths)

Mesh Planter for A-Zone Canopy (94", 118", and 142" lengths)

Steel Planters: Small (2" x 2" x 4"), Medium (7" x 4" x 4"), and Large (16" x 4" x 4")



Choose from 3 powder coat colors for your A-Zone Frame, mesh panels, and planters: BLACK, WHITE, and INDUSTRIAL (CLEAR COAT)) Laminate Colors (for work top)















Walnut

Light Grey

Shorewood

Natural Oak